

Please follow these guidelines before uploading any PDF file in DMS

Remember the Sequence

2. Flatten

3. Compress

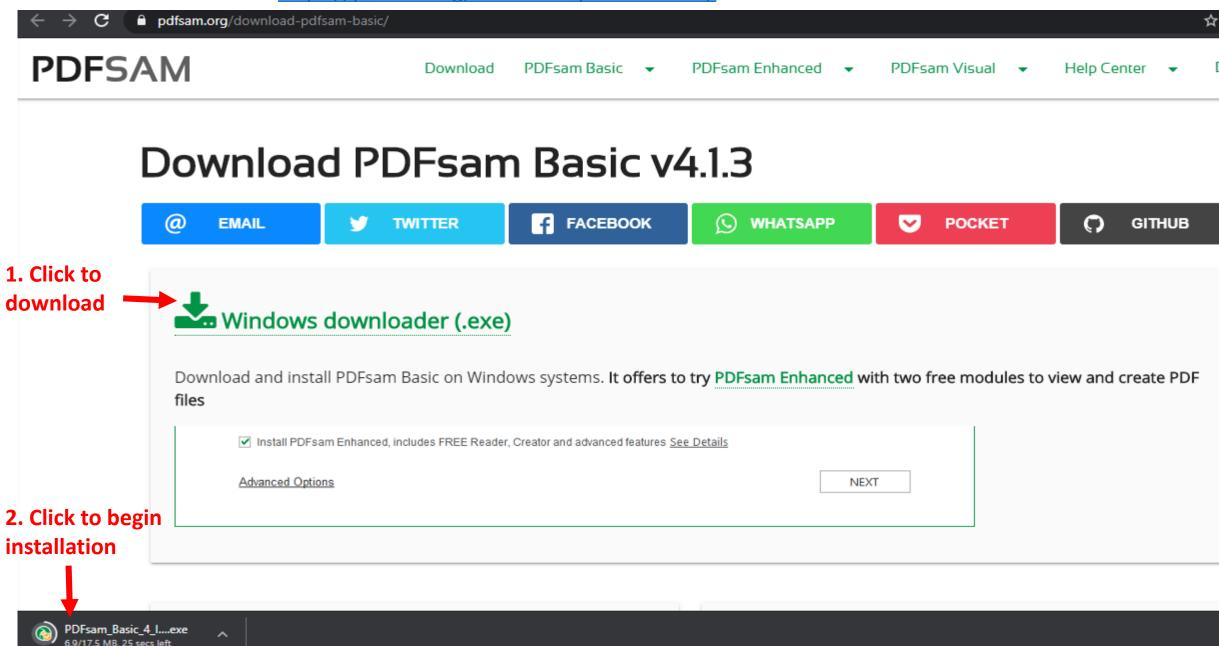
How to Merge multiple files in one single PDF

Using PDFSAM tool


* Please DON'T use online websites eg. smallpdf, ilovepdf, etc to merge PDF files.

Download PDFSAM Basic on your Desktop/Laptop

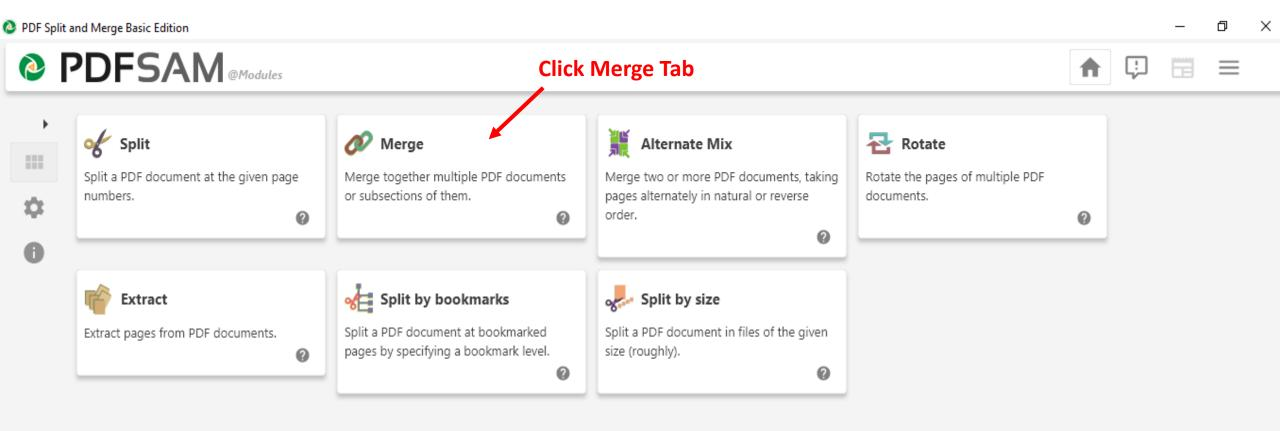
1. Visit <u>https://pdfsam.org/download-pdfsam-basic/</u> and download PDFsam Basic installer.

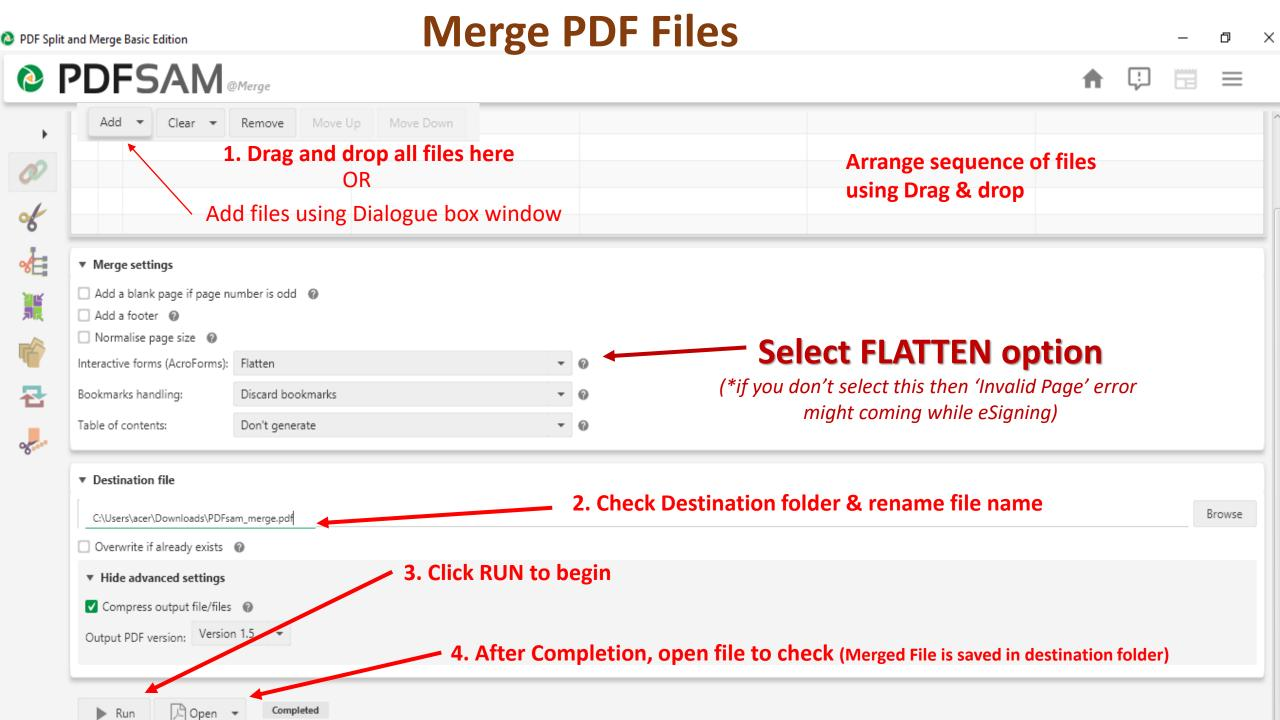


Begin installation



Open Application





How to flatten the PDF

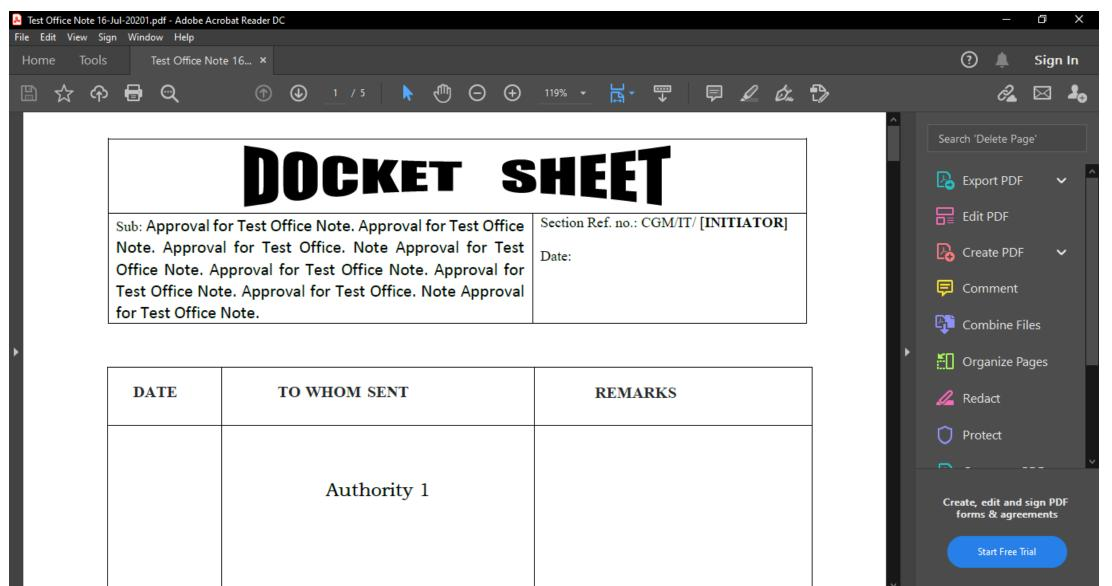
Using Microsoft Print to PDF tool

*By default available in Windows

Flatten means converting all fields of PDF (eg. eSign, Tables, Forms, etc) into image in the PDF file. Incorrect merging of fields may give error sometimes, therefore repairing (flattening) the PDF file is necessary before uploading in DMS.

(to avoid errors while e-Signing)

1. Open the PDF file in Adobe Acrobat Reader



(to avoid errors while e-Signing)



	File Edit View Sign Window Help	ider DC										
1. Click File	Open Composition Create PDF	Ctrl+O	/ 5 📐	@ e	∋ ⊕	119% 👻	J€‡	€	Ę	Q	Óm	₽
	 Save Save <u>A</u>s Convert to Word, Excel or PowerPoint Save as Text Compress File Password Protect Share File Revert 	Ctrl+S Shift+Ctrl+S	Approval Note App Office Note	for Test roval fo . Appro	Office or Test val for	Section I			7 [INI]	TIATO)R]	-
	 Close File Prop <u>e</u> rties Print	Ctrl+W Ctrl+D Ctrl+P	M SENT				REMA	RKS				
2. Click Print	<u>1</u> F:\\Test Office Note 16-Jul-20201.pdf <u>2</u> C:\\CRL wc note merged for DMS(4) (<u>3</u> F:\OFFICE NOTE Additth COMPLIAN <u>4</u> C:\Users\acer\Desktop\\CE DIST.pdf <u>5</u> F:\ON_Additional_Inf3_07_2020_173 View All Recent <u>F</u> iles <u>Exit Application</u>	1).pdf ICES.pdf	thority i	L								_

(to avoid errors while e-Signing)

	👃 Test Office Note 16-Jul-20201.pdf - Adobe	e Acrobat Reader DC
	File Edit View Sign Window Help	
	Home Tools Test Office	Note 16 ×
1. Select Printer ———	🖺 🕁 ค 🖶 🗨	Print
		Printer: Adobe PDF Properties Advanced Copies: Adobe PDF Fax Print in grayscale (black and white) Save ink/toner Microsoft Print to PDF Scale: 100%
		All OneNote for Windows 10 Send To OneNote 16
2. Select Microsoft Print to PDF	Sub: Approva Note. Appro Office Note. Test Office N for Test Office DATE	Appro Note. A Ce Note Orientation: Dasuments & Forms
		Page 1 of 5
3. Click Print		Page Setup Print C

*If Microsoft Print to PDF is unavailable (Older version of Windows) or deleted, you may use CutePDF as printer. <u>Click here</u> to install CutePDF.

(to avoid errors while e-Signing)

File Saving dialog box will appear

	Save PDF File As									>
	← → ~ ↑ 📘	\rightarrow This PC \rightarrow New	Volume (F:) → Ne	w folder			ٽ ~	Search New folder		م
	Organize 🔻 New	v folder							! ∷ ▼	?
	💻 This PC	^	Name		Date modified	Туре	Size			
	📑 3D Objects				No items ma	tch your search.				
	📃 Desktop									
	🔮 Documents									
	Downloads									
	🁌 Music									
	📰 Pictures									
	🚆 Videos									
	🏪 Acer (C:)									
	🛗 DVD RW Drive	(D:) My Disc								
1. Name the file 🗕	_	- x								
		Office Note_merge	d_Flattened .pdf							`
	Save as type:	PDF files (*.PDF)								
2. Save the file —								Save	Cancel	\neg
	 Hide Folders 							Save	Cancer	

1. Name the

Upload the newly saved PDF file into DMS

How to Compress the PDF

Using freepdfcompressor tool

*Free Software to be installed in Windows

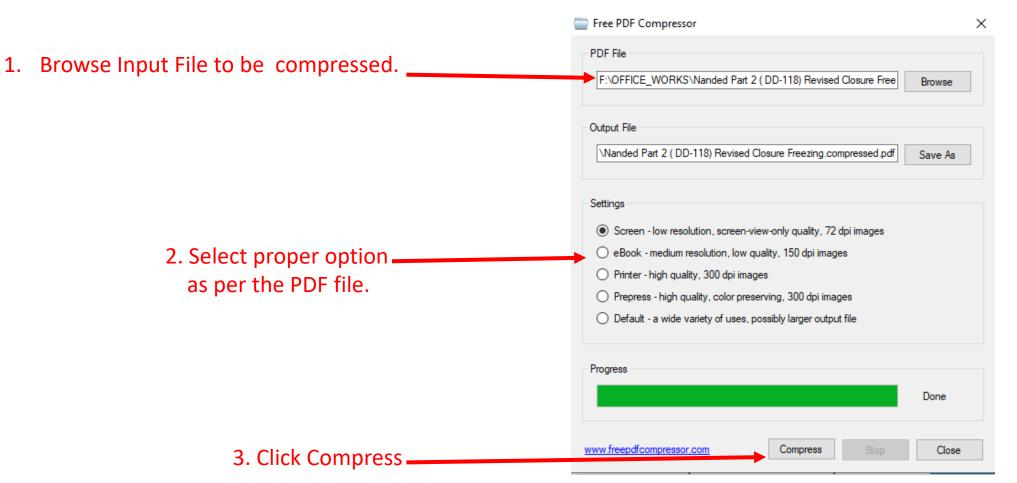
Compressing file makes it easier to upload /download the PDF files in DMS. Compressed PDF files also takes less space on DMS server.

Compress the PDF File

L. Visit http://w	/ww.freepdfcompressor.com/	<	→ C ③ Not secure freepdfcompress	
	e Free Software in Windows.		Free PDF Compressor Image: File Image: File Output File Save At Settings Save At Default - avide variety of uset, possibly larger extput file Tree progress Tree PDF Compressor is a free PDF com and hit button "Compress", a compressed This software is completely freeware, free Download Mirror	d PDF file will be created, page

You may also use online compression tools <u>www.easepdf.com</u>, <u>www.ilovepdf.com</u>, <u>ww.pdf2go.com</u>, etc. to reduce the size before uploading. But Data Privacy concerns should be first considered before using online tools.

Compress the PDF File



You may also use online compression tools <u>www.easepdf.com</u>, <u>www.ilovepdf.com</u>, <u>ww.pdf2go.com</u>, etc. to reduce the size before uploading. But Data Privacy concerns should be first considered before using online tools.

THANK YOU